
Instrument Mounting System






Sabre System

Instrument Mounting System

The Sabre Instrument Mounting System has been developed to satisfy the onerous requirements of today's oil, gas and petrochemical instrumentation installations.

Fully conforming to the relevant Shell specifications, the modular concept utilises a standard base plate that allows for easy factory pre-assembly, or alternative site assembly, of a variety of high integrity manifolds and accessories to accommodate pressure, differential pressure and other instruments. The system's flexibility ensures that a wide range of instrumentation requirements can be accommodated whilst meeting the highest standards of safety and quality. Accessory options include seal pots, purge blocks, filling connectors and heaters, protective sunshades and GRP instrument body enclosures for severe environment service.

The Sabre System provides a total solution to all onsite mounting problems for instrument measurement loops.



Index Sabre

Instrument Impulse Line Components

	Mesc no.	Model no.		P
lani	folds - Different	ial Pressure		
47	60.98.56.205.1	MX10-2-BP-612-6HT	Type A - Double Isolate Equalise Vent Block	10mm OD
48 4 1	60.98.56.207.1 60.98.56.215.1	MX10-2-BP-612-6HT MX11-2-BP-612-6HT	Type A - Double Isolate Equalise Vent Block Type B - Double Isolate Vent Block	³ /8" OD 10mm OD
	60.98.56.217.1	MX11-2-BP-612-6HT	Type B - Double Isolate Vent Block	³ /8" OD
44	60.98.56.225.1	MX12-2-BP-612-6HT	Type C - Single Isolate Vent Block	10mm OD
	60.98.56.227.1		Type C - Single Isolate Vent Block	³ /8" OD
ani	folds - Pressure	;		
	60.98.56.235.1	MX13-2-BP-612-6HT	Type D - Single Isolate Vent Block (DP model)	
39 50	60.98.56.237.1	MX13-2-BP-612-6HT	Type D - Single Isolate Vent Block (DP model)	
50 51	60.98.56.305.1 60.98.56.315.1	MX26-2-BP-611-6HT MX26-2-BP-611-6HT	Type E - Isolate Vent Gauge Block Type F - Isolate Vent Gauge Block	10mm OD - 1/2" NPT male 10mm OD - 1/2" NPT female
	60.98.56.317.1	MX26-2-BP-611-6HT	Type F - Isolate Vent Gauge Block	10mm OD - $G^{1/2}$ " female
53	60.98.56.325.1	MX26-2-BP-611-6HT	Type E - Isolate Vent Gauge Block	³ / ⁸ " OD - ¹ / ₂ " NPT male
	60.98.56.335.1	MX26-2-BP-611-6HT	Type F - Isolate Vent Gauge Block	³ / ⁸ " OD - ¹ / ² " NPT female
55	60.98.56.337.1	MX26-2-BP-611-6HT	Type F - Isolate Vent Gauge Block	3/8" OD - G1/2" female
auç	e Blocks			
30	60.98.55.200.1	MX14-4LPR-R-612-6HT	Type G - Isolate Vent Gauge Block	¹ / ₂ " NPT female
31	60.98.55.210.1	MX15-4HPR-R-612-6HT	Type G - Isolate Vent Gauge Block	1/2" NPT female
	60.98.55.220.1	MX14-4LPR-R-612-6HT	Type G - Isolate Vent Gauge Block	G ¹ /2" female
	60.98.55.230.1	MX15-4HPR-R-612-6HT	Type G - Isolate Vent Gauge Block	G ¹ /2" female
	60.98.55.300.1 60.98.55.310.1	MX14-4LPR-R-612-6HT MX15-4HPR-R-612-6HT	Type S - Isolate Vent Gauge Block - Syphon Type S - Isolate Vent Gauge Block - Syphon	1/2" NPT female 1/2" NPT female
36	60.98.55.320.1	MX14-4LPR-R-612-6HT	Type S - Isolate Vent Gauge Block - Syphon	$G^{1/2}$ " female
37	60.98.55.330.1	MX15-4HPR-R-612-6HT	Type S - Isolate Vent Gauge Block - Syphon Type S - Isolate Vent Gauge Block - Syphon	$G^{1/2}$ female
nci	laries			
	60.98.70.210.1		Type S - Single Purge Filter Block	10mm OD
51	60.98.70.220.1	DPBX-2-BP-611-6HT	Type D - Double Purge Filter Block	10mm OD
	60.98.70.310.1	SPBX-2-BP-611-6HT	Type S - Single Purge Filter Block	3/8" OD
	60.98.70.320.1 60.98.70.510.1	DPBX-2-BP-611-6HT SPX-2-BP-611-6HG	Type D - Double Purge Filter Block Seal Pot	³ / ₈ " OD 10mm OD
	60.98.70.600.1	SPX-2-BP-011-0HG SPX-4-NT-611-6HG	Seal Pot	¹ / ₂ " NPT female
	60.98.70.610.1		Seal Pot	³ /8" OD
57	60.98.70.010.1	SHBX-2-BP-611-6	Manifold Steam Heating Block	10mm OD
	60.98.70.050.1	EHC-1	Manifold Electrical Heater	
61	60.98.70.110.1	SHBX-2-BP-611-6	Manifold Steam Heating Block	³ /8" OD
31		FCX-2-BP-611-6V	Filling / Flushing Connector c/w Fitting	6mm OD
	60.98.90.107.1		Filling / Flushing Connector c/w Fitting	1/4" OD
	60.98.90.710.1		Purge Orifice Nipple	10mm OD
	60.98.90.810.1	SX-1	Purge Orifice Nipple Protective shade	3/8" OD
	60.98.91.205.1 60.98.91.305.1		Instrument Body Enclosure	
ce:	ssories			
	60.98.90.207.1		Port Protector	
	60.98.90.217.1	PPX-2-NT-611-6	Port Protector	
	60.98.56.905.1		Anti Tamper Key - Short handle	
	00.00.00.000.0 00.00.00.000.0	MB-SPX-316 MP-FIA-316	Mounting Bracket Seal pot Field Insulation Adaptor for Mounting Plate	
oui	nting Plates			
92	60.98.91.105.1	MPL-316 A1	Mounting system - L-shape S-37.813	
	60.98.91.110.1	MPR-316 A2	Mounting system - Rectangular S-37.815	
93	60.98.91.118.1	MPR-316 B1	Mounting system - Rectangular S-37.814	
	60.98.91.120.1	MPR-316 B2	Mounting system - Rectangular S-37.816	

Compression fittings for process and vent are optional; size and make as specified by customer.

Sabre Manifolds suitable for direct mounting to instrument

4-Valve Manifold

Application:

For general liquid and gas measurement applications, using D.P. transmitters.

Operating Conditions:

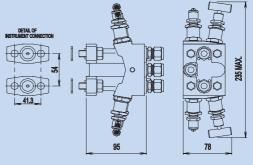
- Maximum working pressure: 413 Bar at 38°C
- Maximum working temperature: 200°C

Connections:

- Process Inlet and Vent port G¹/₄" parallel thread with locking pin facility.
- 1/4" and 1/2" NPT connections are available.
- Instrument facing to DIN 19213 Form B3
- Instrument Seal Ring Material: PTFE



Double Isolate / Equalise / Vent Block



All valve heads colour coded and labelled as follows:-

Valve head	Colour	Туре	
Isolate Equalise Vent	Blue Green Red	Tee bar handle Anti tamper Anti tamper	

4-Valve Manifold

Application:

For applications where process fluids must not be contaminated, using D.P. transmitters.

Operating Conditions:

- Maximum working pressure: 413 Bar at 38°C
- Maximum working temperature: 200°C

Connections:

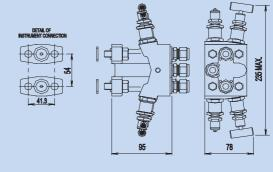
- Process Inlet and Vent port G¹/₄" parallel thread with locking pin facility.
- 1/4" and 1/2" NPT connections are available.
 Instrument facing to DIN 19213 Form B3
- Instrument Seal Ring Material: PTFE

All valve heads colour coded and labelled as follows:-

Valve head	Colour	Туре	
Isolate	Blue	Tee bar handle	
Equalise	Green	Anti tamper	
Vent	Red	Anti tamper	

Double Isolate / Vent Block MX11 - 2 - BP - 612 - 6H





Manifolds Sabre suitable for direct mounting to instrument

2-Valve Manifold

Single Isolate / Vent Block MX12 - 2 - BP - 612 - 6HT

Application:

For low pressure applications and level measurement on Atmospheric tanks with differential pressure transmitters.

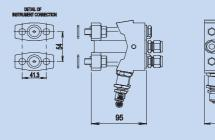
Operating Conditions:

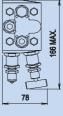
- Maximum working pressure: 413 Bar at 38°C
 Maximum working temperature: 200°C

Connections:

- Process Inlet and Vent port G¹/₄" parallel thread with locking pin facility.
- 1/4" and 1/2" NPT connections are available.
- Instrument facing to DIN 19213 Form B3
- Instrument Seal Ring Material: PTFE







Single Isolate / Vent Block

All valve heads colour coded and labelled as follows:-

Valve head	Colour	Туре	
Isolate Equalise Vent	Blue Green Red	Tee bar handle Anti tamper Anti tamper	•

2-Valve Manifold

Application:

For static pressure measurement with D.P. style absolute and gauge pressure transmitters.

Operating Conditions:

- Maximum working pressure: 413 Bar at 38°C
 Maximum working temperature: 200°C

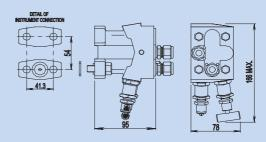
Connections:

- Process Inlet and Vent Port G1/4" parallel thread with locking pin facility.
- 1/4" and 1/2" NPT connections are available.
- Instrument facing to DIN 19213 Form B1
- Instrument Seal Ring Material: PTFE

All valve heads colour coded and labelled as follows:-

Valve head	Colour	Туре
Isolate	Blue	Tee bar handle
Vent	Red	Anti tamper





Sabre Manifolds / Gauge Blocks

suitable for screwed style instrumentation

2-Valve Manifold

Application:

For remote mounting of absolute and gauge pressure transmitters, pressure switches and gauges with threaded connections. The design enables mounting via standard mounting brackets shown on page 10.

Operating Conditions:

- Maximum working pressure: 413 Bar at 38°C
- Maximum working temperature: 200°C

Connections:

- Process Inlet and Vent Port G¹/₄" parallel thread with locking pin facility.
- 1/4" and 1/2" NPT connections are available.
- Blanking flange instrument facing to DIN 19213 Form B1
- Instrument Seal Ring Material: PTFE
- · Filling connector available on request.

All valve heads colour coded and labelled as follows:-

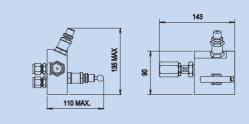
Colour

Blue

Red



Single Isolate / Vent Block



2-Valve Isolate / Vent Block

Type

Tee bar handle

Anti tamper

Application:

Valve head

Isolate

Vent

For direct and close mounting to the flange connection of process isolating valves on horizontal and vertical pipe lines.

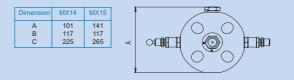
Operating Conditions:

- Maximum working pressure: 413 Bar at 38°C
- Maximum working temperature: 200°C

Connections:

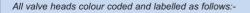
- Process side suitable for flange connections to ANSI B16.5
- Instrument Seal Ring Material: PTFE
- Nominal size DN 15. NPS 1/2". RF smooth finish flange rating 150/300/600 # Code LPR (Model MX14).
- Nominal size DN 15. NPS 1/2". RF smooth finish flange rating 900/1500/2500 # Code HPR (Model MX15).
- Instrument connection provided with 360° rotatable instrument adaptor, Male or Female. Also available with integral syphon.
- Vent port G¹/₄" parallel thread with locking pin facility.
 ¹/₄" and ¹/₂" NPT connections are available.





Ö

C MAX



Valve head	Colour	Туре	
Isolate	Blue	Tee bar handle	
Vent	Red	Anti tamper	



Ancillaries Sabre

Single Purge Filter Block

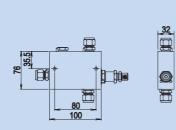
SPBX - 2 - BP - 611 - 6HT

Application:

For single pressure measurement requiring purge to protect instrument and impulse lines against corrosive fluids and gases.

General:

Compact design with vent valve, integral filter - 750 microns and spring loaded check valve to prevent back flow. Suitable for direct mounting to instrument impulse lines.



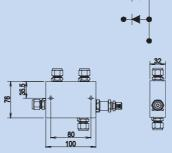
Double Purge Filter Block

Application:

For differential pressure measurement requiring purge to protect instrument and impulse lines against corrosive fluids and gases.

General:

Compact design with vent valve, integral filter - 750 microns and spring loaded check valves to prevent backflow. Suitable for direct mounting to instrument impulse lines.



DPBX - 2 - BP - 611 - 6HT



Connections:

- Purge inlet G1/4"
- 1/4" and 1/2" NPT connections are available.
- Purge outlet 10mm (3/8") outside diameter
- Tube compression fitting vent connection G¹/₄".

Operating Conditions:

- Maximum working pressure: 413 Bar at 38°C
- Maximum working temperature: 200°C

All valve heads colour coded and labelled as follows:-

Valve head	Colour	Туре
Vent	Red	Anti tamper

Seal Pot with Vent Valve

Application:

For services requiring open static seals such as steam, corrosive or dirty processes.

General:

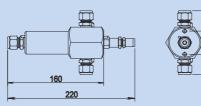
- Suitable for instruments with low volume displacement at full range.
- Vent valve packing: graphoil
- Volume of liquid chamber: 50cc
- See page 10 for details of mounting plate.

Operating Conditions:

- Maximum working pressure: 413 Bar at 38°C
- Maximum working temperature: 450°C

Connections:

- Process connection G¹/₄"
- Instrument connection G1/4"
- 1/4" and 1/2" NPT connections are available.
- Vent connection G¹/₄"





All valve heads colour coded and labelled as follows:-

Valve head	Colour	Туре
Vent	Red	Anti tamper

ଞ୍ଚ ନ୍ଥ

SPX - 2 - BP - 611 - 6HG

Filling/Flushing Connector

Application:

For differential and pressure measurement with open static seals for services where the filling connector can be used as a filling/flushing device to fill or flush transmitter cavities or impulse lines.

General:

Compact design with integral spring loaded check valve to prevent back flow and tube fitting with retained cap and chain.7

Operating Conditions:

- Maximum working pressure: 413 Bar at 38°C
- Maximum working temperature: 200°C

Connections:

- Instrument facing to DIN 19213, Form B3.
- Inlet connection: 6mm (1/4") outside diameter tube fitting.

Manifold Steam Tracing Block

Application:

For use where heating of manifold and transmitter body is required for the measurement of viscous fluids, waxes, asphalt, polymers etc. Also for frost protection at low ambient temperatures.

General:

The steam heating block can be mounted direct on to the manifold body.

Operating Conditions:

- Maximum working pressure: 20 Bar at 220°C
- Maximum working temperature: 220°C

Manifold Electrical Heater

Application:

For use where heating of manifold and transmitter body is required for the measurement of viscous fluids, waxes, asphalt, polymers etc. Also for frost protection at low ambient temperatures.

Port Protector

Application:

The port protector can be fitted into the instrument or manifold vent outlet as a protection against dirt, dust and insects.

Purge Orifice Nipple

Application: When both process streams and purge supply are at a relatively constant pressure, purge orifices can be used to maintain a constant purge flow.

General: The purge orifice nipple can be fitted directly into the tube compression fitting.

Model No:	PON-6-611	PON-10-611	PON-3/8"-611
Size (O/D):	6mm	10mm	³ /8"

General:

41

The electrically heated block can be directly attached on to the manifold body and can be supplied complete with a thermostat.

SHBX - 2 - BP - 611 - 6

For direct mounting to transmitter flange faces

FCX - 2 -

41.3



EHC - 1 / EHC - 2



PPX - 2 - BP - 611 - 6



19 A/F HEX.

PON - X - 316

8

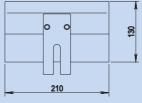
Ancillaries Sabre


Protective Shade

Application:

To protect electronic instrumentation against adverse environmental conditions such as direct solar radiation or snow. Manufactured from flame retardant G.R.P. Easy quick installation on to LMP type mounting plate.







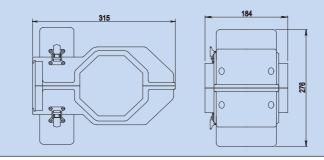
Instrument Body Enclosure

Application:

For instrument frost protection and measurement of viscous process fluids. Designed to maintain the required elevated temperature on the manifold and transmitter body.

General:

Manufactured from flame retardant anti static G.R.P. Mounted directly on to the mounting plate, the body enclosure is provided with two side doors fitted with toggle latches for access to manifold valve heads for operation.

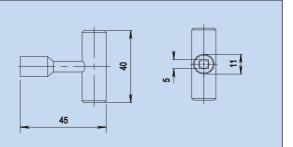




Anti-Tamper Key

Application:

A key can be supplied for use with Anti-Tamper valve heads, which are fitted to all vent and equalise valves. Designed to prevent unauthorised operation of valves.



SX - 1

TBX-1

ATK-1

Sabre Mounting Plates

for use with manifolds and ancillaries

Instrument Mounting Plates with Sunshade

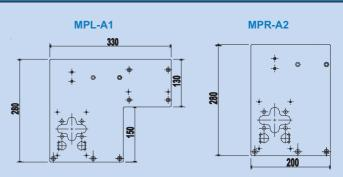
MPL - 316 A1 MPR - 316 A2

Application:

For simple and quick instrument hook up of the manifold, body enclosure, protection shade, test connection box or air filter regulator and nameplate. Can also be supplied complete with field insulation adaptor.

General:

Standard designs manufactured from ANSI 316 stainless steel for fixing to a 2" N.B. pipestand.



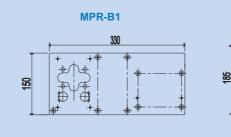
Instrument Mounting Plates without Sunshade

Application:

For simple and quick instrument hook up of the manifold, body enclosure, test connection box or air filter regulator and nameplate. Can also be supplied complete with field insulation adaptor.

General:

Standard designs manufactured from ANSI 316 stainless steel for fixing to a 2" N.B. pipestand.





MPR-B2

<u>∲*</u>**<u>+</u> 200

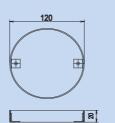
MP - FIA - 316

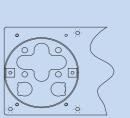
MB - SPX - 316

Field Insulation Adaptor

Application:

For neat termination of piping insulation at mounting plate interface.

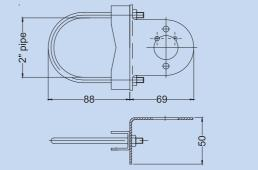




Instrument Mounting Bracket

Application:

Designed for simple and easy mounting of the Seal Pot.



Head Unit Features Sabre

1. Austenitic stainless steel one piece handle

A rugged, corrosion resistant, vibration proof handle which can easily be removed for gland maintenance or panel mounting.

2. Effective Thread Seal (integral with gland follower)

The most effective dust barrier/lubricant containment seal on any instrument valve. Fully integral with gland follower and will not degrade in any service condition as material is compatible, with other valve components (i.e. standard PTFE, graphite in high temperature versions).

3. Unique NIFLOR coated stem threads

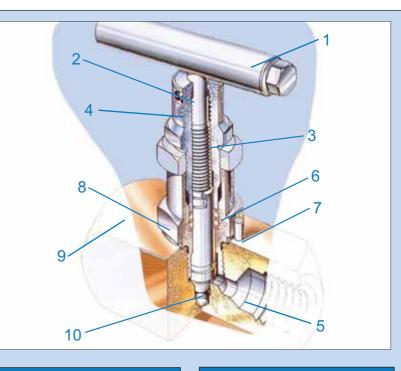
Actuating threads are not only rolled for increased strength and form, but also uniquely coated with a nickel based PTFE coating which protects the thread from wear and 'galling' and assists lubrication. This is replaced by a dry film graphite based lubricant for high temperature applications. These coatings combined with the specially designed packing bush significantly reduce the actuating torque during both opening and closing cycles. This in turn helps to reduce gland wear.

4. Head Unit service label

The head units are easily identified by means of a service identity label located around the top of the gland follower. These labels give the extreme working conditions for each head unit type combined with colour code to help identify the gland type. These labels are supplemented by head unit function labels on all manifold head units for easy identification. Unlike most instrument valves, this ensures all relevant performance parameters are maintained with the head unit at all times.

5. Pressure tested

Every valve & manifold is pressure tested to BS 6755:Part 1: 1986.



6. Packing Bush

This adjustable bush comprises a specially developed packing sandwich of PTFE/PEEK combined with the non-rotating stem and low actuating torque provides a near maintenance-free life. For high temperature applications a pure graphite bush is provided.

7. Bonnet locking pin

Manufactured in austenitic stainless steel, the bonnet locking pin interferes with the hexagon of the stuffing box to prevent accidental removal of the stuffing box. An optional bracket is available which prevents any attempt to remove the stuffing box from the body.

8. Metal to metal body to bonnet seal (DIN 3852)


A metal to metal body to stuffing box joint complies with the internationally recognised DIN 3852 standard. This ensures a leak proof seal above the maximum test pressures of the valve whilst decreasing the induced stresses so maintaining the safety factor within the valve design. The long engagement length of the stuffing box threads ensures a high joint failure strength verified by independent tests.

9. All wetted parts traceable

All metallic wetted parts in the valves construction are traceable to the original certification. This ensures compliance with the company's rigid Quality Assurance policy.

10. Hardened Stem for positive shut-off

On metal to metal valves, a hardened stainless steel (17/4PH) spindle (maximum hardness Rc33 to comply with the latest NACE specification) ensures a hardness differential of at least 12 points Rockwell C assuring positive bubble tight shut off on all applications. For applications where extra sealing ability or wear resistance is required, e.g. dirty gaseous service, the standard metal stem is coated with a molybdenum reinforced PTFE coating. The coating is totally regenerating along the length of the stem cone. This method also ensures a facility to shut the valve off if a process temperature in excess of the seat material is accidentally used. This fail safe facility does not apply to conventional soft seated valves. Also being fully integrated with the valve stem there is no danger of the soft seat being removed accidentally or by back-flow situations.





Sabre Instrument Valves Limited

Golf Road, Hale, Altrincham, Cheshire WA15 8AH Tel: +44(0)161 925 4000 Fax: +44(0)161 925 4001 E-mail: valves@sabreuk.com www.sabre-valves.com







OHSAS 18001 OHS94148

ISO 14001 EMS54826